Basics of SIIMS

KEVIN VRCHOTICKY P.E.

BRIDGE DATA MANAGEMENT ENGINEER

IDOT BRIDGES AND STRUCTURES BUREAU

PH NO: 515-239-1648 OFFICE

EMAIL: <u>KEVIN.VRCHOTICKY@IOWADOT.US</u>



Agenda

- Work type Filter/Dashboard
- Workflow Filters
- View Edit Assets/Reports
- Maps

Work type Filter/Dashboard

Workflow filters and Dashboards can be found in two ways

Setup a Main Page

Menu buttons at the top of the page.

Setting Main Page

Default Main Page

Click "Main" Button

Select "My Preferences"

Click "Edit" on Default Home Page

Select Default Homepage Preference

- Main Dashboard
- Collector Dashboard
- Report Filter
- Inspection Schedules
- Maintenance Dashboard
- Maintenance Filter
- Manager Dashboard
- Report Summary View

Click Save

Close Window

Click "Main" Button

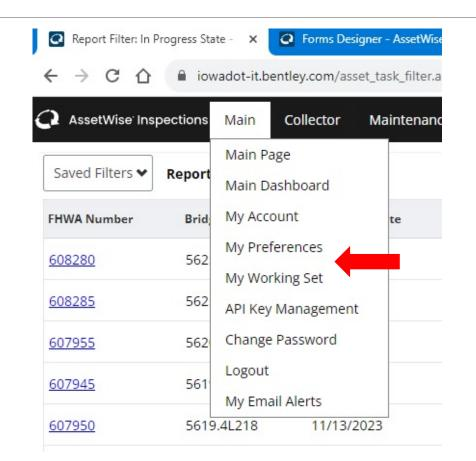
Default Main Page

	pections Main	Collector Maintena	ance Manager A	Administration He	lp				Type As	set Name Here 📃 📃
Saved Filters 🗸	Report Filter: In P	rogress State								Manage 😽
FHWA Number	Bridge ID	Inspection Date	Inspection Type	Report Status	Create Date	Asset Parent	Detailed Status	Assigned To	Assigned Users	
608280	5625.6R218	11/13/2023	Routine	In Progress	11/13/2023	State Bridges - District 5	In progress		Jones, Dewight & Greiner, Jared & Nelson, Joe	• الا ال
608285	5625.6L218	11/13/2023	Routine	In Progress	11/13/2023	State Bridges - District 5	In progress		Jones, Dewight & Greiner, Jared & Nelson, Joe	۰۰۰ کا ۲
<u>607955</u>	5620.40218	11/13/2023	Routine	In Progress	11/13/2023	State Bridges - District 5	In progress		Jones, Dewight & Greiner, Jared & Nelson, Joe	۰۰۰ کا چ
<u>607945</u>	5619.4R218	11/13/2023	Routine	In Progress	11/13/2023	State Bridges - District 5	In progress		Jones, Dewight & Greiner, Jared & Nelson, Joe	۰۰۰ کا ۹
<u>607950</u>	5619.4L218	11/13/2023	Routine	In Progress	11/13/2023	State Bridges - District 5	In progress		Jones, Dewight & Greiner, Jared & Nelson, Joe	۰۰۰ ک ۲

Click "Main" Button

AssetWise Insp	Dections Main	Collector Maintena	nce Manager A	dministration He	lp					Type Asset Name Here.	· 📰
Saved Filters 🗸	Report Filter: In P	rogress State									Manage 😽
FHWA Number	Bridge ID	Inspection Date	Inspection Type	Report Status	Create Date	Asset Parent	Detailed Status	Assigned To	Assigned Users		
<u>608280</u>	5625.6R218	11/13/2023	Routine	In Progress	11/13/2023	State Bridges - District 5	In progress		Jones, Dewight & Greiner, Jared & Nelson, Joe	ç	• 🗷 …
<u>608285</u>	5625.6L218	11/13/2023	Routine	In Progress	11/13/2023	State Bridges - District 5	In progress		Jones, Dewight & Greiner, Jared & Nelson, Joe	ç	• 🗷 …
<u>607955</u>	5620.40218	11/13/2023	Routine	In Progress	11/13/2023	State Bridges - District 5	In progress		Jones, Dewight & Greiner, Jared & Nelson, Joe	ç	• 🗷 …
<u>607945</u>	5619.4R218	11/13/2023	Routine	In Progress	11/13/2023	State Bridges - District 5	In progress		Jones, Dewight & Greiner, Jared & Nelson, Joe	ç	• 🗷 …
<u>607950</u>	5619.4L218	11/13/2023	Routine	In Progress	11/13/2023	State Bridges - District 5	In progress		Jones, Dewight & Greiner, Jared & Nelson, Joe	(• 🗷 …

Select "My Preferences"



Click "Edit" on Default Home Page

AssetWise Inspections Main Collector Maintenance Manager Administration Help

My Preferences

Preference: All

Preference	Value	Description
Edit Asset Detail - Default Tab	Default	The default tab you will see after loading Asset Details Page.
Edit Asset Detail - Open Edit Asset Values in new tab	False	Setting this to True will open Edit Asset Values in a new tab
Edit Asset Detail - Show Administration Tab	True	Setting this to false will hide the administration tab from the asset details page.
Edit Asset Detail - Show Asset Info Tab	True	Setting this to false will hide the asset info tab from the asset details page.
Edit Asset Detail - Show Files Tab	True	Setting this to false will hide the files tab from the asset details page.
Edit Asset Detail - Show Maintenance Tab	True	Setting this to false will hide the maintenance tab from the asset details page.
Edit Asset Detail - Show ProjectWise Tab	True	Setting this to false will hide the ProjectWise tab from the asset details page.
Edit Asset Detail - Show Report Sections	True	Setting this to false will hide the Asset Values Report Sections panel on the Quick View tab on the asset details page.
Edit Asset Detail - Show Scheduling Tab	False	Setting this to false will hide the Scheduling tab on the asset details page
Edit Default Home Page	Default	The default home page you will see after logging into the application
Edit Default Multi Upload File Type	Photo	The default File Type selected when uploading multiple files
Edit Default Report Toolbar Upload File Type	Photo	The default File Type selected when uploading from the report toolbar
Edit Default Upload File Type	Photo	The default File Type selected when uploading a single file
Edit Form Script Debug Mode	False	Allows debug mode for Form Script functions
Edit Is Default Report Maintain Dropdown Set to All	False	Setting this to true will set dropdown for report viewer to all
Edit Use Mobile Theme	False	The default viewing theme for mobile devices. Setting this value to True will use the Mobile theme which is more geared toward tablet/mobile use.

Select Default Homepage Preference

2 A	ssetWise	o Inspections	Main	Collector	Maintenance	Manager	Admin
My	Prefe	Defaults /	\ssetWi	se Inspections	;		
-							
Prefer	ence:	Enter/Modify	y Value				
	Prefer	Description:			ou will see after log	ging into the ap	plication
<u>Edit</u>	Asset	Default Value Sample:	Defau	lt			
<u>Edit</u>	Asset	Value:	Collect	tor Dashboard	~		
<u>Edit</u>	Asset	Save	os Defaul Main [lt Dashboard			
<u>Edit</u>	Asset		Report	tor Dashboard t Filter tion Schedules			
<u>Edit</u>	Asset		Mainte	enance Dashboar enance Filter	d		
<u>Edit</u>	Asset		Manag	ger Dashboard t Summary View			
<u>Edit</u>	Asset						

Home Page Examples - Filters

AssetWise Inspection	s Main Collector	Maintenance Mai	inager	Administration	He	lp					Type Asset N	lame H	lere	÷
Report Filter: In Progres	s State										LC	oad Filt	er	Manag
FHWA Number 🝸	Bridge ID 🝸	Inspection Date	т	Inspection Type	T	Report Status 🔻	Create Date 🝸	Asset Parent T	Detailed Status 🝸	Assigned To 🔻	Assigned Users 🔻			
036521	<u>6698.25009</u>	11/13/2023	R	outine		In Progress	11/13/2023	State Bridges - District 2	In progress		Hawker, David & OCo	•	SP	
<u>607450</u>	<u>1938.35018</u>	11/13/2023	R	outine		In Progress	11/13/2023	State Bridges - District 2	In progress		Hawker, David & OCo	•	Sa t	•••
<u>608280</u>	5625.6R218	11/13/2023	R	outine		In Progress	11/13/2023	State Bridges - District 5	In progress		Jones, Dewight & Grei	•	SP	
<u>608285</u>	5625.6L218	11/13/2023	R	outine		In Progress	11/13/2023	State Bridges - District 5	In progress		Jones, Dewight & Grei	•	ø	

\mathbf{G}	AssetWise Inspections	Main	Collector	Maintenance	Manager	Administration	Help
--------------	-----------------------	------	-----------	-------------	---------	----------------	------

Maintenance Filter: District 6 Open Maint Rec

Type Asset Name Here.. Create New Maintenance

1

Manas


FHWA Assigned Cost RecommendationText(Report) T Corrective(Report) T Asset Parent 🍸 Bridge ID 🦷 Create Date 🗍 RecommendationCode(Report) T Preventive(Report) T Number Center(Report) 0 State Bridges - Dist... 0645.65218 014320 01/10/2018 Urbana 431 The erosion or degradation of the st... False True ••• State Bridges - Dist... 2840.55013 023260 06/12/2018 Manchester 417 The erosion of the far berm should ... True False ••• State Bridges - Dist... 2285.25052 020561 01/03/2019 417 The erosion of the far berm should ... True False ... Dyersville State Bridges - Dist... 5727.8S013 033711 04/24/2019 Manchester 431 The erosion or degradation of the st... False True ••• State Bridges - Dist... 5354.4L151 <u>607850</u> 09/03/2019 Anamosa 521 The shoulder panel at the far left en... False False ... State Bridges - Dist... 2882.85020 023090 10/30/2019 Manchester 499 The following waterway repairs are ... False True 0 ø •••

Click Save

Defaults | AssetWise Inspections

Description:	The default home page you will see after logging into the applicatio
Default Value :	Default
Sample:	
Value:	Default 🗸
Save Clo	se window

Close Window



Click "Main" Button

Select Main Page

14. Du-f		
My Preferences		
Preference: All		
Preference	Value	Description
Edit Asset Detail - Default Tab	Default	The default tab you will see after loading Asset Details Page.
Edit Asset Detail - Open Edit Asset Values in new tab	False	Setting this to True will open Edit Asset Values in a new tab
Edit Asset Detail - Show Administration Tab	True	Setting this to false will hide the administration tab from the asset details page.
Edit Asset Detail - Show Asset Info Tab	True	Setting this to false will hide the asset info tab from the asset details page.
Edit Asset Detail - Show Files Tab	True	Setting this to false will hide the files tab from the asset details page.
Edit Asset Detail - Show Maintenance Tab	True	Setting this to false will hide the maintenance tab from the asset details page.
Edit Asset Detail - Show ProjectWise Tab	True	Setting this to false will hide the ProjectWise tab from the asset details page.
Edit Asset Detail - Show Report Sections	True	Setting this to false will hide the Asset Values Report Sections panel on the Quick View tab on the asset details page.
Edit Asset Detail - Show Scheduling Tab	False	Setting this to false will hide the Scheduling tab on the asset details page
Edit Default Home Page	Default	The default home page you will see after logging into the application
Edit Default Multi Upload File Type	Photo	The default File Type selected when uploading multiple files
Edit Default Report Toolbar Upload File Type	Photo	The default File Type selected when uploading from the report toolbar
Edit Default Upload File Type	Photo	The default File Type selected when uploading a single file
Edit Form Script Debug Mode	False	Allows debug mode for Form Script functions
Edit Is Default Report Maintain Dropdown Set to All	False	Setting this to true will set dropdown for report viewer to all
Edit Use Mobile Theme	False	The default viewing theme for mobile devices. Setting this value to True will use the Mobile theme which is more geared toward tablet/mobile use

Menu Buttons - Collector

AssetWise Inspection	s Main	Collector	Maintenance	Manager
Report Filter: In Progress	s State	Report Filte		
FHWA Number 👅	Bridge	Report Sun Collector D	nmary View ashboard	т
049280	<u>8513.6L(</u>	Merge Rep		
023810	<u>3107.95</u>	Upcoming	Inspections	
<u>605865</u>	<u>3104.0A</u>	Archived As	ssets	
605460	1050.6R		t Workflow Chang set Schedules	e
<u>605465</u>	<u>1050.6L3</u>	0	11/14/2023	

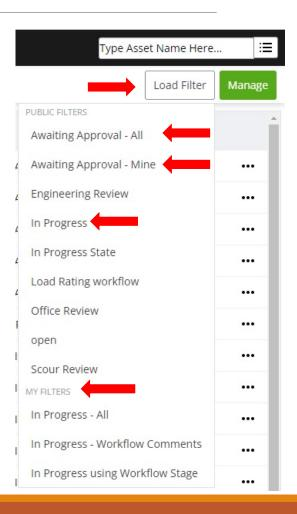
Workflow Filters

In Progress – Shows all inspections that are active (Public Filter)

- All All Inspections open in your County or City
- Mine All in progress reports assigned to an individual

Awaiting Approval – Shows all reports to be reviewed for approval (Public Filter)

My Filters – Users can create custom filters for personal use



Manage My Filter

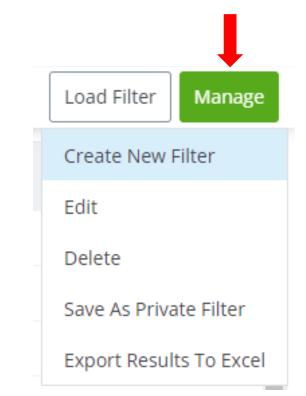
Create New Filter

Edit

Delete

Save as Private Filter – Can save a Public Filter to start Private filters

Export Results to Excel



Create New Private Filter

- Filter Criteria Determines search criteria open Report
- Display Columns Information that will appear on the My Filter Report Filter
- Save

ter Name:			
lect all reports where: proved by Equals Logged in User			
Filter Criteria			
Approved by	Equals V Logged in User X V	D	
+ Add Filter Criteria			
+ Add Filter Criteria			
splayed on:			
splayed on: rted by:	Selected Columns	Sort Columns Sort by	
splayed on: rted by: Display Columns	Selected Columns	Sort by	
splayed on: rted by: Display Columns All Display Columns		Sort Sort by	
splayed on: rted by: Display Columns All Display Columns Approved by		Sort Columns Sort by	

View Edit Assets/Reports

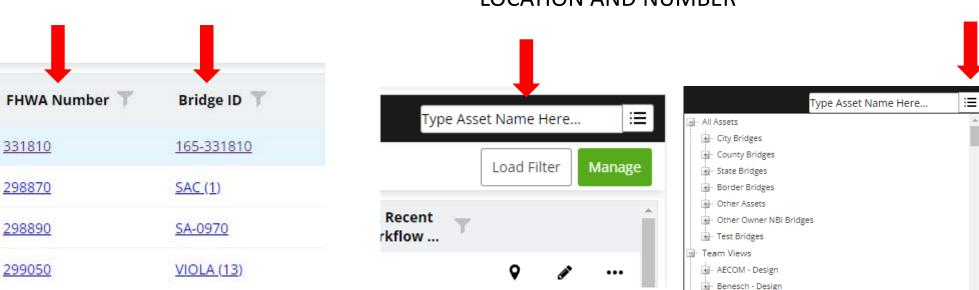
View Assets – Shows the most recent information from the most recent approved Report

Open Report – Shows the information recorded during inspection

How to View Assets

CLICK EITHER LINK FROM THE REPORT FILTER :

- BRIDGE ID
- FHWA NO.



SEARCH FOR ASSET USING THE SEARCH TREE

- TYPE THE FHWA OR BRIDGE ID NO.
- USE THE LAYERED ICON TO SEARCH ASSET LOCATION AND NUMBER

Open View Asset Values

				Type Asset Nan	ne Here	≣
Sent Emails	+Show More Details	View Asset Values	Show on Map	●Remove from Working Set	+Create Rep	oort

View Asset View

- View Access to recent Inspection Information
- Access to most recent Report Sections
- Users are not allowed to manipulate Information (Use Data Update Report Types for data changes/corrections outside a typical inspection – See Below)

Note: Asset View will have a blue colored background

SI&A Tab		
IOWA STRUCTURE INVENTORY AND APPRAISAL SHEET-		Forms
Bridge Name: Bridge ID: 5200.0R380		
Condition Rating GOOD Bridge Condition Index (BCI):	85.2	▶ Field Data
New Bridge ID: Comments:	Network Route Type Stratification NHS - CIN	Inspection Info Bridge Descriptions
Identification	Inspections	Deck
City CORALVILLE 3 County Code 052 - Johnson 8 Structure No. 600351 5 Inventory Route 121002181 (A,B,C,D,E) 1 2 1 00218 1 2 State District No. 6 6 7 6 6 7	90 Inspection Date 01/30/2023 Next Routine Inspection Type Routine 91 Insp Frequency 20 months Next Inspection Date 09/30/2024 92 CRITICAL FEATURE INSPECTION Y/N FREQ 93 CFI Date Comments A Fracture Critical Detail N Image: Comments Image: Comments B Underwater Inspection N Image: Comments Image: Comments C Other Special Inspection N Image: Comments Image: Comments	Superstructure Substructure Piers Channel Bed Measurements SIA Underrecords SIA - Updated Under Vater Inspection
7 Facility Carried 1 380 NB	Inspection Agency IADOT	Report Info
9 Location I-80 / I-380 INTERCHANGE Max. 25 Chars	Inspection Group Consultant Team 4	NBI Error Check NBI Calcs

How to access Open Reports

REPORT FILTER ACCESS – CLICK THE PENCIL ICON ASSET QUICK VIEW – CLICK THE PENCIL ICON

Note: Access to Reports may be determined by your Account Permissions

Most Recent Workflow		ļ		^																
	Q	SAN .			✓ Open Repor Last Revision	FHWA Number	Sub- Assets	Asset Type	INSPKEY	NBI 90 Date	Report Type	Inspection Type	NBI 007 Facility Carried	NBI 006 Features Crossed	NBI 009 Location	City C	Submitted	Workflow Stage	Status	
	Q	SP			11/26/2023	331810	none	Bridge		8/10/2016	IOWA Full		IMRL RR	C.P.R.S. RAILROAD		R 0		In Progress	Rep	Page 1 of 1
	Q	SA ³	•••																	
	-																			

Open Reports View

- View Access to recent Inspection Information
- Access to most recent Report Sections
- Users are not allowed to manipulate Information (Use Data Update Report Types for data changes/corrections outside a typical inspection)

Note:

- Open Report View will have a gray colored background
- Yellow Cells are fields that have not changed since the previous inspection

IOWA STRUCTURE INVENTORY AND APPRAISAL SHEET-	(-	5200.0R380
Bridge Name: Bridge ID: 5200.0R380		Forms
Condition Rating Good Bridge Condition Index (BCI):	85.2	Torms
New Bridge ID: Comments:	Network Route Type Stratification NHS - CIN 💌	™ Field Data
Identification	Inspections	Inspection Info Bridge Descriptions
City CORALVILLE	90 Inspection Date 11/09/2023 🗰 Next Routine Inspection Type Routine 💌	Deck
3 County Code 052 - Johnson	91 Insp Frequency 24 months Next Inspection Date	Superstructure Substructure
8 Structure No. 600351	92 CRITICAL FEATURE INSPECTION	Piers
5 Inventory Route 121002181	Y/N FREQ 93 CFI Date	Underrecords
(A,B,C,D,E) 1 00218 1	A Fracture Critical Detail N 🔻	SIA - Updated
2 State District No. 6 7	B Underwater Inspection N 🔻	Report Info NBI Error Check
6 Features Intersected 80	C Other Special Inspection N -	NBI Calcs

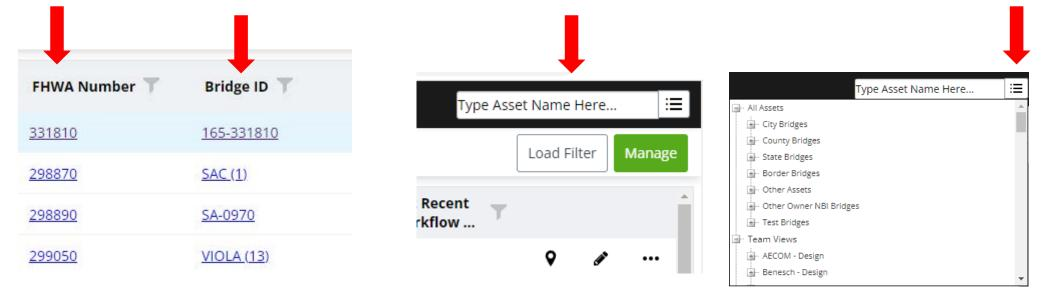
How to View Old Reports

CLICK EITHER LINK FROM THE REPORT FILTER :

- BRIDGE ID
- FHWA NO.

SEARCH FOR ASSET USING THE SEARCH TREE

- TYPE THE FHWA OR BRIDGE ID NO.
- USE THE LAYERED ICON TO SEARCH ASSET LOCATION AND NUMBER



How to View Old Reports

SELECT ASSET INFO TAB

CLICK ON THE LAYER ICON AND SELECT "VIEW REPORT FROM VIEW"



Old Reports View

- Old Reports cannot be updated
- Old Reports show any Input forms and Report Sections in use at the time the report was approved.
- Deleted input forms cannot be added back (Forms input is not available)

Note:

- Asset View will have a gray colored background
- Yellow Cells are fields that have not changed since the previous inspection

		5200.0R380
IOWA STRUCTURE INVENTORY AND APPRAISAL SHEET-		╱≣ ⋇ ♀ ╚ ■ ∅ ៕
Bridge Name: Bridge ID: 5200.0R380		
Condition Rating Good Bridge Condition Index (BCI):	85.2	Forms
New Bridge ID: Comments:	Network Route Type Stratification NHS - CIN 💌	™ Field Data
Identification	Inspections	Inspection Info Bridge Descriptions
City CORALVILLE	90 Inspection Date 11/09/2023	Deck Superstructure
3 County Code 052 - Johnson	91 Insp Frequency 24 months Next Inspection Date	Substructure
8 Structure No. 600351	92 CRITICAL FEATURE INSPECTION	Piers
5 Inventory Route 121002181	Y/N FREQ 93 CFI Date	Underrecords
(A,B,C,D,E) 1 2 1 00218 1	A Fracture Critical Detail N 💌	SIA - Updated
2 State District No. 6 G 7	B Underwater Inspection N -	Report Info
6 Features Intersected 80	C Other Special Inspection N 💌	NBI Error Check NBI Calcs

Navigate to the Asset

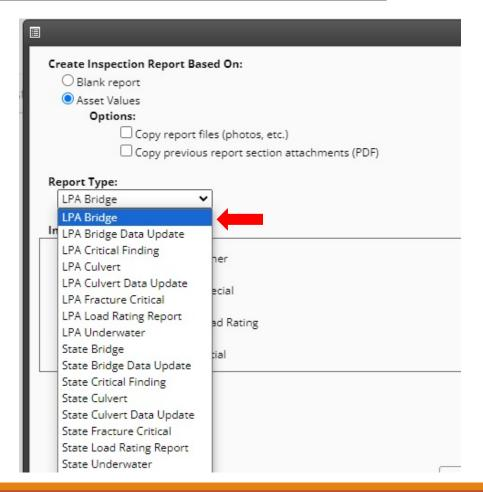
Click (+Create Report)

wet: Test Bridges Copy of Test County1 nber: 11111122222	tails:	Copy of Test	County1				
lumber: 1111122222	View	Asset Info	Files	ProjectWise Documents	Maintenance	Administration	Projects
t Asset: lest Bridges (ID: Copy of Test County1 Number: 11111122222 Type: Bridge							1
		-					

- Create Inspection Based on:
 - Blank Report Brings over no history
 - Asset Values Brings over existing bride inspection data
- Options
 - Copy Report Brings over previous files
 - Copy Previous Report Sections Brings over user created PDF's
- Report Type

	port files (photos, etc.) evious report section attachments	(PDF)	
Report Type: LPA Bridge			
nspection Type:	•		
✓ Routine	Other		
🗌 In-Depth	Special		
Fracture Critical	Load Rating		
Underwater	🗆 Initial		
		Create	Cancel

- Report Type
 - LPA Bridge All bridge forms for any type of Inspection Type
 - LPA Bridge Data Update used when a small change is needed, created to replace the use of Edit Asset Values.
 - LPA Critical Finding Forms needed for a Critical Finding Inspection only
 - LPA Culvert All culvert forms for any type of Inspection Type
 - LPA Culvert Data Update used when a small change is needed, created to replace the use of Edit Asset Values.
 - LPA Fracture Critical Forms needed for a Fracture Critical Inspection only
 - LPA Load Rating Forms needed for a Load Rating Inspection only
 - LPA Underwater Forms needed for an Underwater Inspection only

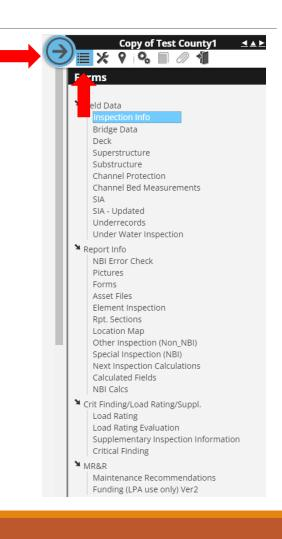


- Inspection type (Full List available) This allows you to use queries to search by inspection type. It does not determine forms on the report.
 - Routine
 - In-Depth
 - Fracture Critical
 - Underwater
 - Other
 - Special
 - Load Rating
 - Initial
- Create

Copy pr	port files (photos, etc.) evious report section attachments (P	DF)
Report Type: LPA Bridge	~	
Inspection Type:		
Routine	Other	
In-Depth	Special	
Fracture Critical	Load Rating	
Underwater	🗆 Initial	
		Create

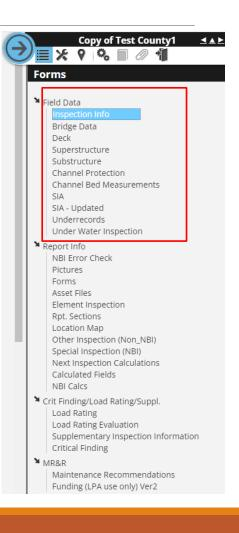
- Forms
- Form Actions
- Map
- Field Information
- Manuals
- Attachment
- Exit

- Collapse Arrow This will hide/unhide the menu
- Forms Referred to as Input forms for active inspections
 - Field Data Forms used to collect active inspection data
 - Report Info Forms used to add extra information or calculate data
 - Critical Finding/Load Rating/Supplemental Inspections Forms for Load rating, critical findings and supplemental information that can provide more unique detail and history
 - Maintenance Forms used to create maintenance work orders and funding (Mostly used by IDOT)



Field Data

- Inspection Info Report creation and workflow information
- Bridge Data Cut sheet on important information for reference
- Bridge (Culvert) Data Update Used for data changes/corrections outside a typical inspection
- Deck Condition Rating Form
- Superstructure Condition Rating Form
- Substructure Condition Rating Form
- Culvert Condition Rating Form
- Channel Projection Condition Rating Form
- Channel Bed Measurements Document channel elevation and stream cross-section
- SIA (SIA Updated) All the NBI data needed to complete the Federal Submittal (Condition Ratings can be adjusted if a Condition Rating Form is not included in the Report Type selected)
- Underrecords NBI Data on routes crossing the asset
- Under Water Inspection Type of underwater inspection completed, materials used and inspection data



Active Report

Report Info

NBI Error Checker – Checker used to confirm NBI Items meet federal requirements

Pictures – Used to add files such as pictures or PDF's

Forms – Can be used to turn forms on and off.

Assets Files – Location of all files stored on all current and existing inspection forms

Element Inspection – Required to be filled out on all NHS assets (Mostly for State use)

Report (Rpt) Sections – Link to the Report Sections and Report PDF's

Location Map – Used to create Location Map

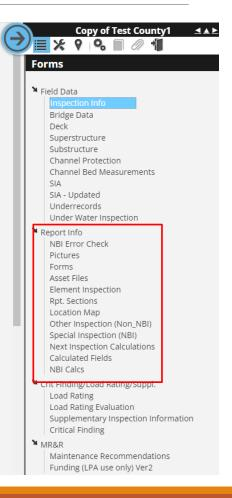
Other Inspection (Non-NBI) – Non-scheduled inspection

Special Inspection (NBI) – NBIS scheduled inspection as required

Next Inspection Calculations – Admin Form

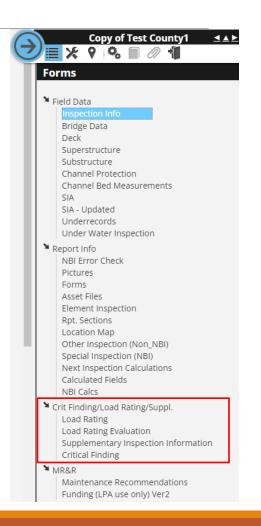
Calculated Fields – Admin Form

NBI Calcs – Used to Calculate NBI Items 67, 68 and 69



Critical Finding/Load Rating/Supplemental Inspections

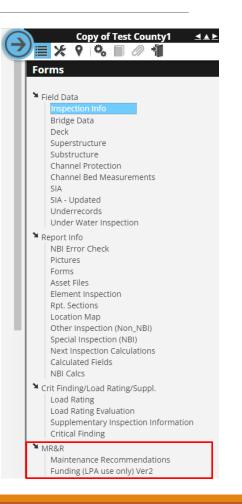
- Load Rating The most recent Load Rating
- Load Rating Evaluation Verification that the existing Load Rating is still valid
- Supplementary Inspection Information Form for additional information collected during inspection
- Critical Finding Form needed to document a Critical Finding during an active inspection



Active Report

MR&R

- Maintenance Recommendation Work order form (Mostly State use)
- Funding (LPA Use Only) Ver 2 Information used to assist in determining to Local Systems Funding (Used to find Priority points and Bridge Condition Index values)



Active Report – Report Sections

- Groups Can have multiple Report Section layouts
- Delete Permanently deletes a Report Section, a deleted section can not be viewed in the future
- Order The order is preset but can be changed
- Section Name Some of these can be changed (some pdfs come in with uniquely named sections
- Print this will allow you to control which forms will be included in the overall report pdf
- Table of Contents
- Insert Cover Page before section
- Show Page Number Suggestion is to not use this option. Using this option can make it difficult to provide a pdf to outside request.

Save Order Ch	anges	Add Sections/PDF Attachments View PDF							
Remove Section	Order	Section Name		Print	Include in Table of Contents	Insert Cover Page Before Section	Show Page Numbe		
Û	1	Cover	View	~					
Ŵ	2	Table of Contents	View	~					
Û	3	SI&A - Updated	View	<					
Û	4	Pictures	View	~					
Û	5	Bridge Data Form	View						
Û	6	Deck	View	~					

Active Report – Report Sections

- Save Order Change Use to save any renumbering
- Add Section/PDF Attachment add any new or old sections or user created pdf's
- View PDF Creates a full PDF of sections with a check under Print
- View the Icon will show you the individual Report Section

Group: All						
Save Order Change	below are included in the selected group. s Add Sections/PDF Attachments View PDF]				
Remove Section Orde	er Section Name		Print	Include in Table of Contents	Insert Cover Page Before Section	Show Page Number
û 1	Cover	View	~			
D 2	Table of Contents	View	~			
D 3	SI&A - Updated	View	~			
û 4	Pictures	View	~			
D 5	Bridge Data Form	View	~			
û 6	Deck	View	~			

Maps

- Ways to find a Map
- Map Features

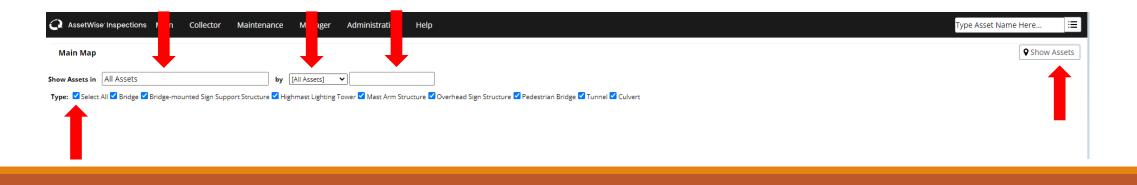
Ways to find a Map

- Manager Dropdown
- Report Filter Map
- Asset View Show on Map
- Report View Location Map

Manager Dropdown

- Click Manager Button
- Choose Main Map
- Select Asset Type (Bridge/Culvert/Etc.)
- Search by Location, Asset Type, Bridge ID, County ID or FHWA Number)
- Click "Show Assets"

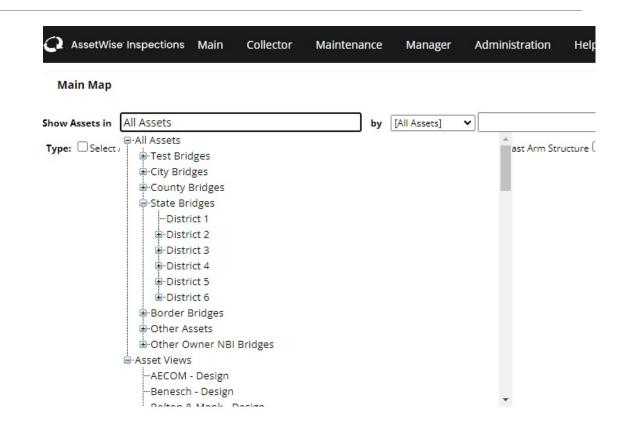
Asset Details: 6698.2S00	9 - Asse × 🖸 Report Filt	ter - AssetWise Inspect	× Asset and Report Sett	ings - Asse 🗙
→ C ① ●	iowadot-it.bentley.com/fil	ters.aspx?mod_id=0		
AssetWise ⁻ Inspectio	ns Main Collector	Maintenance	Manager A	Help
oort Filter: In Progres	ss State		Manager Dashboard	
			Main Map	
HWA Number 🍸	Bridge ID T	Inspectio Date	Management Reports	TR
36521	6698.25009	11/13/2023	Sufficiency Ratings	In
07450	<u>1938.35018</u>	11/13/2023	Federal Submission	In
08280	5625.6R218	11/13/2023	Routine	In
08285	5625.6L218	11/13/2023	Routine	In



Search by Location

- Location search opens a location tree
- To see more information click on the small Plus until you find your District, County or City.
- Double Click the District, County or City

AssetWis	e [,] Inspections	Main	Collector	Maintenance	Manager	Ad
Main Map						
Show Assets in	District 2			by	[All Assets]	•



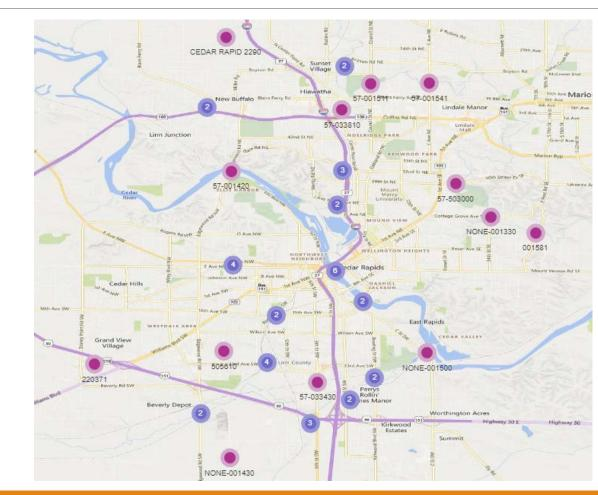
Search by Asset

- Select Asset Group Dropdown
- Type Asset Number/Name
 - Asset Type Not used
 - Bridge ID County specific ID
 - County ID 3-digit county identifier (all have a leading "0's"
 - FHWA Federal Number
- Click Show Asset(s)

A ssetWise	e [.] Inspections	Main	Collector	Maintenance	Manager	Administration	Help
Main Map							
Show Assets in Type: Select	All Assets	Bridge-mou	inted Sign Supp	bort Structure 🗆 H	[Full Associa]	ver 🗌 Mast Arm Str	ucture Over
					County ID FHWA Number		

Manager Dropdown

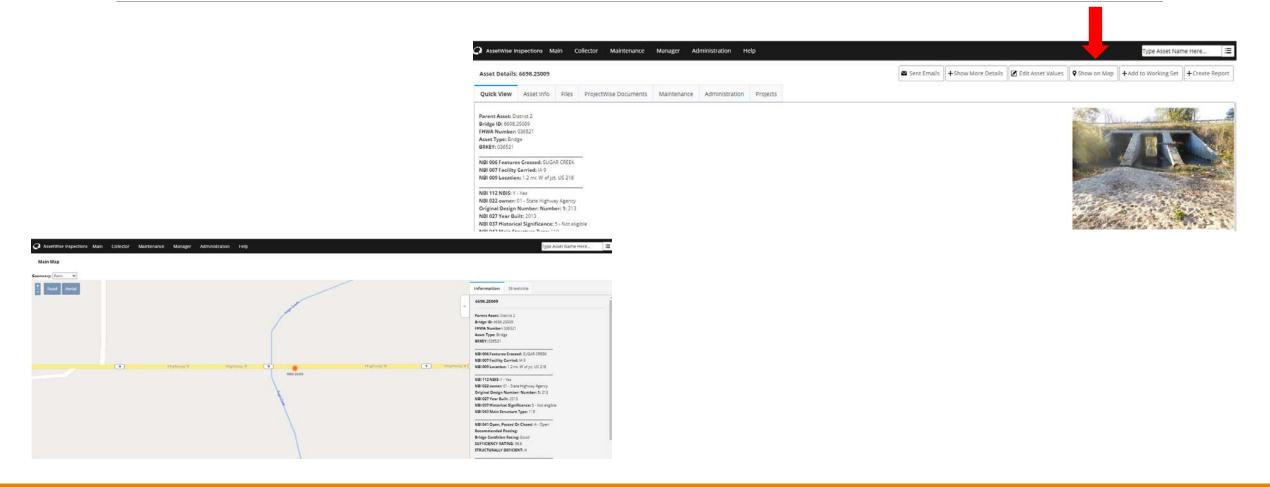
- Red (Over 100 Bridges)
- Yellow (50-99 Bridges)
- Blue (2-49 Bridges)
- Purple (Individual Bridge)



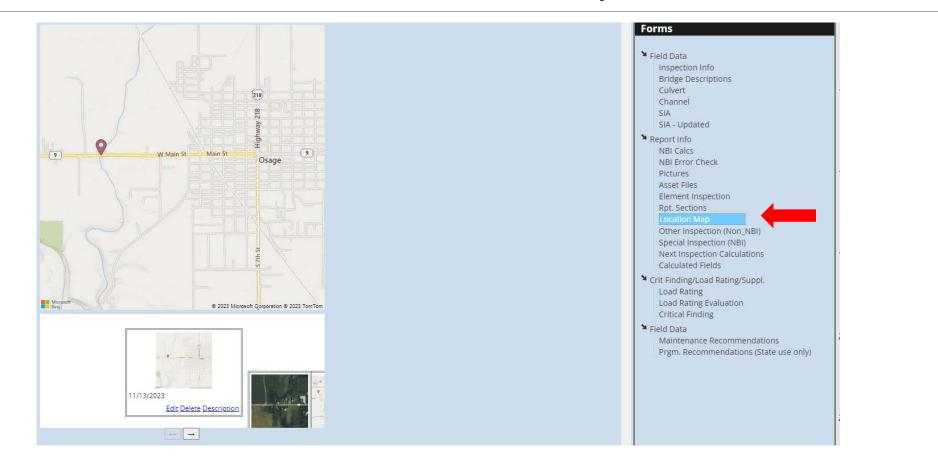
Report Filter Map

AssetWise Inspection	s Main Collector	Maintenance Manager	r Administration He	elp					Type Asse	t Name Here.	:
Report Filter: In Progress	s State									Load Filter	Manag
FHWA Number 👅	Bridge ID 🝸	Inspection Date	Inspection Type	Report Status 🝸	Create Date 🝸	Asset Parent 🝸	Detailed Status 🝸	Assigned To 🝸	Assigned Users T		
<u>036521</u>	<u>6698.25009</u>	11/13/2023	Routine	In Progress	11/13/2023	State Bridges - District 2	In progress		Hawker, David & OCo	9 ø	•••
<u>607450</u>	<u>1938.35018</u>	11/13/2023	Routine	In Progress	11/13/2023	State Bridges - District 2	In progress		Hawker, David & OCo	9 ø	•••
<u>608280</u>	5625.6R218	11/13/2023	Routine	In Progress	11/13/2023	State Bridges - District 5	In progress		Jones, Dewight & Grei	9 ø	
<u>608285</u>	5625.6L218	11/13/2023	Routine	In Progress	11/13/2023	State Bridges - District 5	In progress		Jones, Dewight & Grei	9 ø	
eometry: Point v Road Aerial						Information Streetside					
	Collector Maintenance M	anager Administration Help					set Name Here			•	
	• Hoge	way 3 Highway 9		Highway 9		Parent Asset: District 2 Bridge 10: 6568 2000 FWUA Number: 036511 Asset: Type: [Indge BRKEY: 065521 NBI 006 Features Crossed: SUGAR CREEK NBI 006 Features Crossed: SUGAR CREEK NBI 006 Features 1.em Vol (p. U.S.218					
			0594,25009			NBI 112 NBIS: Y - Yes NBI 022 owner: 01 - State Highway Agency Original Design Number: Number: 1: 213 NBI 027 Year Built: 2013 NBI 037 Historical Significance: 5 - Not eligible NBI 043 Main Structure Type: 119					
						NBI 041 Open, Posted Or Closed: A - Open Recommended Posting: Bridge Condition Rating: Good SUFFICIENCY PATING: 98.6 STRUCTURALLY DEFICIENT: N					

Asset View – Show on Map



Report View – Location Map

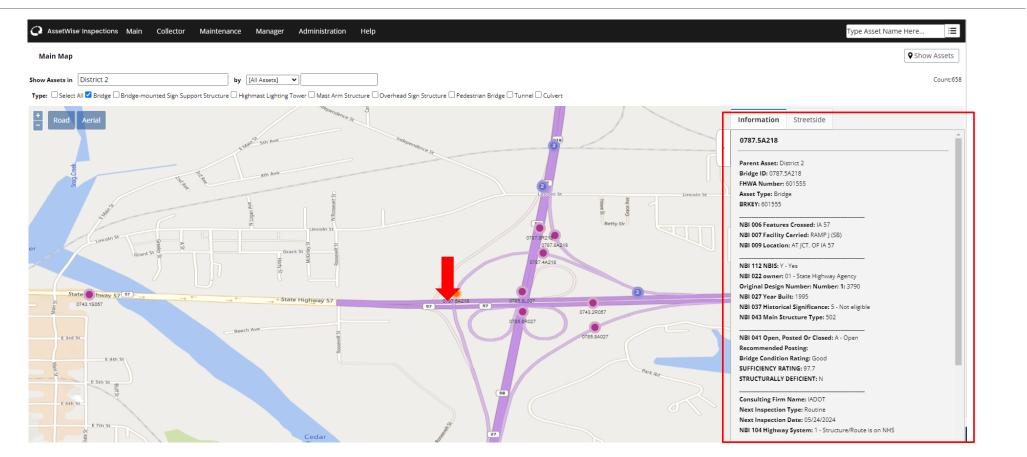


Map Features

Quick View – Information shown on the asset for quick reference

Street View – Street view may be available, allowing you a 360 view of the location.





Quick View

You can access the Assets Details Page using the link at the bottom of the Information tab. The information tab contains the same information as the Quick View Tab for each asset

Information	Streetside
57-503000	

Parent Asset: Cedar Rapids Bridge ID: 57-503000 FHWA Number: 503000 Asset Type: Bridge BRKEY:

NBI 006 Features Crossed: INDIAN CREEK NBI 007 Facility Carried: 29TH ST DR SE NBI 009 Location: 00000000

NBI 112 NBIS: Y - Yes NBI 022 owner: 04 - City or Municipal Highway Agency Original Design Number: Number: 1: NBI 027 Year Built: 1972 NBI 037 Historical Significance: 3 - May be eligible for National Register NBI 043 Main Structure Type: 502

NBI 041 Open, Posted Or Closed: A - Open

NBI 041 Open, Posted Or Closed: A - Open Recommended Posting: Bridge Condition Rating: Fair SUFFICIENCY RATING: 74.8 STRUCTURALLY DEFICIENT: N

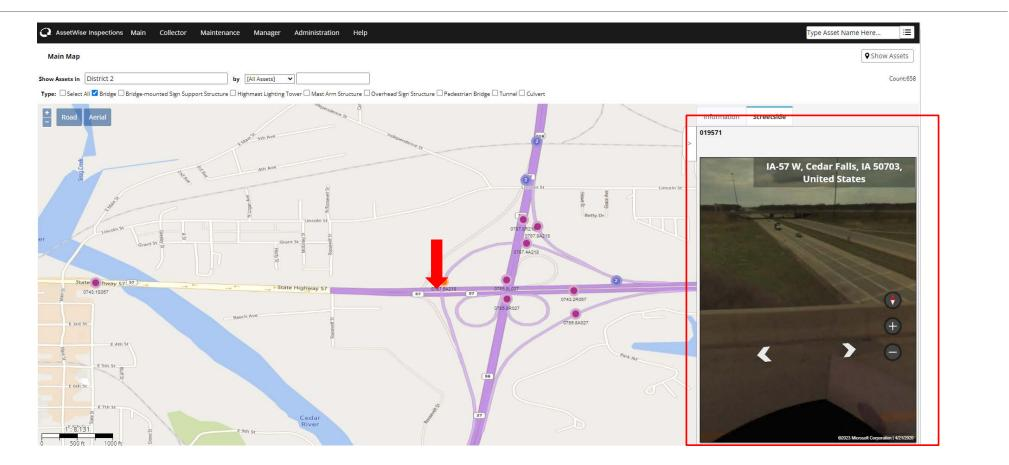
Consulting Firm Name: Consultant Next Inspection Type: In-Depth Next Inspection Date: 04/27/2025 NBI 104 Highway System: 0 - Structure/Route is NOT on NHS

NBI 049 Structure Length: 212 NBI 051 Br Rdwy Width C-C: 37.1 Deck Area:: 8692 NBI 029 Est Ave Daily Traffic: 5800 - 2021 Bridge Condition Index: 63.3 Priority Ranking: 18





Street View



Questions?

SIIMS Reports/Inspection Questions Kevin Vrchoticky P.E. Bridge Data Management Engineer IDOT Bridges and Structures Bureau Ph No: 515-239-1648 Office Email: <u>kevin.vrchoticky@iowadot.us</u> General SIIMS Questions Email: <u>siims.support@iowadot.us</u>

SIIMS Access/Permission Questions Annette Jeffers P.E. Automation Engineer IDOT Bridges and Structures Bureau Ph No: 515-239-1079 Office Email: <u>Annette.Jeffers@iowadot.us</u>

